

# The Ultimate New Model 11-R Mini Laser Aerosol Spectrometer (Mini-LAS)





The Mini <u>Laser Aerosol Spectrometer</u> (Mini-LAS) **11-R** is the result of continuous development of GRIMM's world-wide known and appreciated spectrometer. The combination of advanced data communication, innovative design and reliable optical measurement technique makes the **11-R** the **world champion** of all portable fine dust measuring devices.

Because of the high-tech laser optics and the construction of the spectrometer, the **11-R** captures every single particle ranging from 0.25 to 32  $\mu$ m and classifies it into 31 size channels.

## **Customer's benefits**

- Small, portable, tough, battery powered and remote controllable via Bluetooth
- Modern data communication interface (SD-card, USB, Bluetooth and Ethernet)
- Integrated, removable 47 mm PTFE-filter for subsequent gravimetrical and chemical analysis (dual technology)
- Self-test at each start-up
- Flow and return of the permanent rinsing air for keeping the optical measurement cell clean
- Via software: PM10, PM2.5 and PM1 values in real-time
- Output of measuring data as particle count and output of dust mass fractions in 31 channels (via software: output of the results for occupational health purposes according to the European standard EN 481)

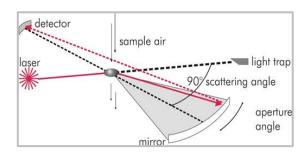
For the user, the **11-R** offers the complete possibilities when saving or retrieving the measurement data. The measurement data can be conveniently accessed and checked online at the workplace via laptop or tablet.

Even accessing the data in real-time per App (Android) is possible. Additionally, the measurement data can be stored on SD-card and/or USB flash drive.

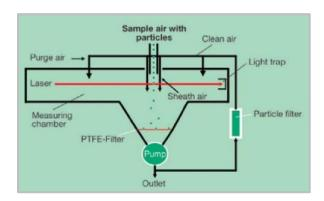


# **Instrument operation**

GRIMM's more than 30 years of experience in manufacturing aerosol spectrometers are reflected in the patented scattered light measurement cell and its electronic signal output for every particle size. This know-how combined with high-quality material ensure precision and high data quality.



Measurement principle



# **Device concept**

The pneumatic scheme shown on the left demonstrates that the sample air enters the measuring chamber from the top in such a way, so that only one particle at a time is measured (this is the difference to any Nephelometer method). The outlet after the pump is closed prior each start, so that there is only internal filtered air circulation and therefore the count is "zero" (self-test).

## **Gravimetric filter**

Additionally, with the **11-R** device the measured dust sample is always **collected** on an integrated **PTFE-filter**, so that a subsequent analysis is possible at any time.



For fine dust analysis in highest precision ranging from 0.25 to 32  $\mu$ m in 31 size channels, this top of the line device is unique and has no equal! The areas of use range from fine dust monitoring in industrial and manufacturing facilities to workplace measurements. With the advanced data communication interfaces, the **11-R** offers its users utmost flexibility and mobility.



# **Specification Mini-LAS 11-R**

#### **MEASUREMENT DATA**

Size channels: 31 channels

0.25/ 0.28/ 0.3/ 0.35/ 0.4/ 0.45/ 0.5/ 0.58/ 0.65/ 0.7/ 0.8/ 1.0/ 1.3/ 1.6/ 2/ 2.5/ 3/ 3.5/ 4/ 5/ 6.5/ 7.5/ 8.5/ 10/ 12.5/ 15/ 17.5/ 20/ 25/ 30/ 32 [μm]

Count range: 1 to 2,000,000 particles/liter Particle mass: From  $0.1 \mu g/m^3$  to  $100 mg/m^3$ 

Occupational classification: Inhalable, thoracic and alveolic in accordance to EN 481 continuously and

simultaneously

Environmental data: PM10 and PM2.5, PM1 continuously and simultaneously

#### **INSTRUMENT DATA**

Reproducibility: ±3 % over the total measuring range

Sample flow: Measurement volume of 1.2 I/min ±5 % automatically regulated

Rinsing flow: 0.3 I/min, self-controlled, automatically optical cleaning on start-up and

in stand-by mode

Return air supply: With integrated valve for pressure compensation

Sample collection: 47 mm PTFE-filter, removable

Laser wavelength: 660 nm

Power: Pmax = 60 mW, Pnom = 0.5/32 mW CW (multiplex)
Operation: Via foil-keyboard or PC (Software or HyperTerminal)

LCD-display: 2 x 16 alphanumerical characters
Self-test: Automatically after each start-up

Measurement intervals: From 6 seconds upwards (for 31 channels) or 1 second for 15 channels

Storage intervals: Adjustable: from 6 seconds to 1 hour in preset intervals

Data storage: Internal 80 kB standard, expandable on removable SD-card and USB-stick

Communication: Via PC, USB, Bluetooth, Ethernet and RS-232-interface

Data output: LCD-display: dust mass/particle count as moving average over 1 minute

or average value with associated sample air volume, alarm level, battery capacity, gravimetrical factor, measuring location no., mean value and collected dust weight, date and time, sensor values available optional

Analog input: 3 (0-10 V) signals, resolution 10 bits (ca. 10 mV)

Power supply: Battery 12 V/2.3 Ah for continuous operation up to 8 hours; with internal

charger

Power adapter: 18 VDC, maximum current 2.5 A
Dimensions: 27 x 17 x 5 cm (10.6 x 6.7 x 2.0 inches)

Weight and color: 1.7 kg (3.7 lb) + 0.3 kg (0.7 lb) lead battery, grey housing Max. operation altitude: Up to 2,000 m; above adjustable volume flow control via PC Operating temperature: +4 to +40 °Celsius (39 to 104 °F), RH < 95 % (non-condensing),

non-corrosive or explosive gases

Storage and transport: -20 to +50 °Celsius (-4 to 122 °F), RH < 95 % (non-condensing)

Sample air pressure range: 1013 hPa - 50 hPa

**SOFTWARE** Version 1.178, LabView® for Windows XP upwards (see next page)



### LabView® Software 1.178

With the new **software 1.178** GRIMM programmed an excellent, user-friendly application software based on LabView®, which is compatible to all 32-/64-bit Windows operating systems from XP and up. Data is displayed numerically or graphically as follows:

- Mass fraction in all channels as  $\mu g/m^3$  and at the same time the occupational health data in  $\mu g/m^3$  (in conformity with EN 481)
- Particle count concentration in all channels as particle/liter
- Presentation of immission as PM10, PM2.5, PM1 (not mass specific)

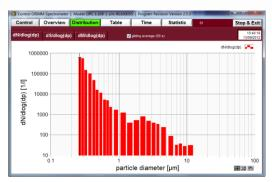
In addition to that, values of external climate sensors and service data of GRIMM devices can be displayed. The presentation and output of the measurement data happens in real-time (6 second intervals) and is therefore suitable not only for data recording and data evaluation, but also for data presentation.



Real time data per size channel



Particle counts (selectable size channels) over time



Particle count distribution by size

Control	Overview	Distrib	ution 📒	Table	Time	Statistic	01		Stop & Exit
counts [1/l]	mass [µg/	/m²] log auto scrolling							
"date & time"		0.27 µm	0.29 µm	0.33 µm	0.37 µm	0.42 µm	0.47 µm	0.54 µm	0.61 µm
13/09/2012 10:31:35		32900.0	17200.0	10400.0	6700.0	2700.0	950.0	900.0	300.0
13/09/2012 10:31:41		28400.0	18300.0	9950.0	4750.0	2000.0	500.0	450.0	750.0
13/09/2012 10:31:47		32200.0	15050.0	9700.0	5600.0	2600.0	700.0	650.0	450.0
13/09/2012 10:31:53		30450.0	16400.0	9350.0	5800.0	2450.0	1100.0	800.0	450.0
13/09/2012 10:31:59		29100.0	17350.0	10150.0	5700.0	1550.0	900.0	650.0	300.0
13/09/2012 10:32:05		31800.0	16950.0	9550.0	6250.0	1700.0	750.0	600.0	350.0
13/09/2012 10:32:11		31750.0	17550.0	9850.0	5600.0	2250.0	800.0	700.0	300.0
13/09/2012 10:32:17		30950.0	18450.0	9850.0	6450.0	2550.0	700.0	600.0	200.0
13/09/2012 10:32:23		30950.0	18850.0	11000.0	5500.0	2400.0	400.0	550.0	200.0
13/09/2012 10:32:29		32100.0	18800.0	11250.0	5750.0	2850.0	600.0	700.0	200.0
13/09/2012 10:32:35		31000.0	17650.0	10000.0	5400.0	2600.0	1200.0	700.0	500.0
13/09/2012 10:32:41		31950.0	16800.0	10450.0	5600.0	2250.0	1000.0	650.0	200.0
13/09/2012 10:32:47		32900.0	17750.0	9250.0	6250.0	2150.0	500.0	700.0	250.0
13/09/2012 10:32:53		30850.0	17650.0	10850.0	5500.0	2500.0	750.0	700.0	250.0
13/09/2012 10:32:59		32850.0	17150.0	10650.0	6550.0	2750.0	650.0	850.0	400.0
13/09/2012 10:33:05		30900.0	16300.0	9750.0	5650.0	2350.0	600.0	550.0	400.0
13/09/2012 10:33:11		33200.0	17150.0	10150.0	6600.0	2150.0	750.0	800.0	350.0
13/09/2012 10:33:17		30950.0	16700.0	10650.0	6300.0	3200.0	850.0	700.0	300.0
13/09/2012 10:33:23		33150.0	17300.0	10450.0	6400.0	2200.0	650.0	650.0	400.0
13/09/2012 10:33:29		32350.0	15300.0	9800.0	6350.0	2050.0	800.0	500.0	300.0
13/09/2012 10:33:35		31750.0	16200.0	9700.0	6450.0	2600.0	700.0	850.0	550.0
13/09/2012 10:33:41		29450.0	17300.0	9650.0	5650.0	2950.0	900.0	1200.0	250.0

Particle count distribution as table

#### **Accessories**

- 1111 Radial symmetric sampling head
- 1112C Mains adapter/ Battery charger for 220/110 V
- 1113A PTFE-filter (25 pcs.)
- 1119 Straight sampling tube, 3 cm long
- 1141A Special GRIMM communication cable RS-232 to USB (with lager buffer)
- 1143E Special GRIMM communication cable RS-232 to RS-232
- 1144B PVC carrying case with rigid foamed plastic insert
- 1148 Mini filter for 0-Test
- 1153FH Sensor for temperature and rel. humidity, temperature range -25 to +55 °C, cable length 1.5 m
- 1154 Sensor for temperature, rel. humidity and velocity, temperature range 0 to +80 °C, cable length 3.0 m

# **GRIMM Aerosol Technik GmbH**

Dorfstrasse 9 • 83404 Ainring / Germany • www.GRIMM-aerosol.com Tel.: +49 (0)8654-578-0 • e-mail: sales@GRIMM-aerosol.com